

#### **GENERAL**

Highest quality sink formed of #18 (1.2mm) gauge, type 304 (18-8) nickel bearing stainless steel. Self-rimming.

## **DESIGN FEATURES**

Bowl Depth: 6-1/2" (165mm). Coved Corners: Zero radius. Rim Height: 2-1/4" (57mm).

Finish: Exposed surfaces are polished to a matte satin finish.

Underside: Sound deadening pad on bottom.

## **OTHER**

Drain Opening: 1-1/2" (38mm), 2-1/4" (57mm) O.D. at the top of the countersink. Arranged for standard lavatory type drain

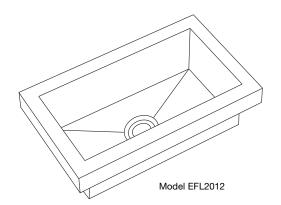
Overflow: Assembly included.

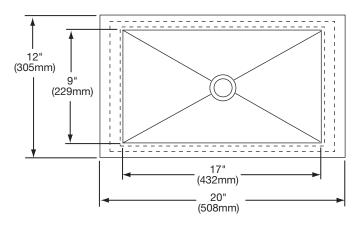
Installation: See illustrated profile below.

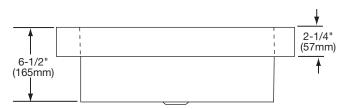
## **SINK DIMENSIONS\***

Model	Overall		Inside Bowl			Cutout in Countertop [1/4" (6mm) Radius Corners]		Minimum Cabinet
Number	L	W	L	W	D	L	W	Size
EFL2012	20 (508mm)	12 (305mm)	17 (432mm)	9 (229mm)	6 <sup>1</sup> / <sub>2</sub> (165mm)	19 <sup>1</sup> / <sub>4</sub> (489mm)	11 <sup>1</sup> / <sub>4</sub> (286mm)	24 (610mm)

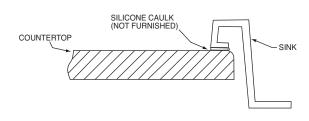
<sup>\*</sup>Length is left to right. Width is front to back.







# Installation Profile of EFL2012



In keeping with our policy of continuing product improvement, Elkay reserves the right to change product specifications without notice. Please visit elkayusa.com for most current version of Elkay product specification sheets.

This specification describes an Elkay product with design, quality and functional benefits to the user. When making a comparison of other producers' offerings, be certain these features are not overlooked.